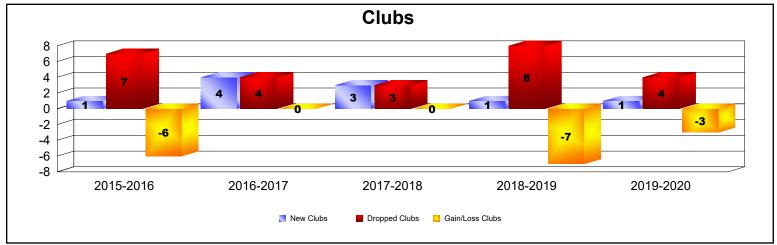
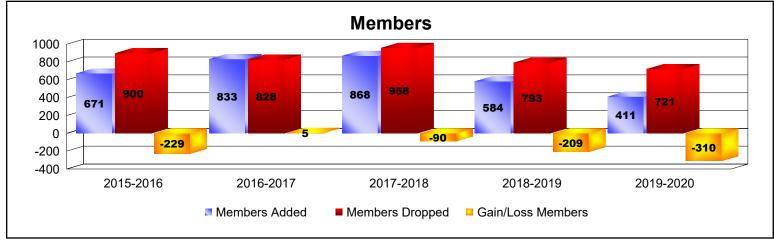
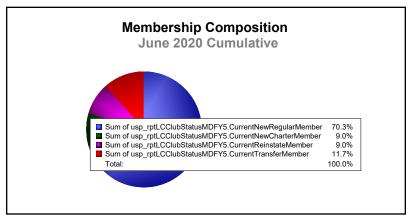
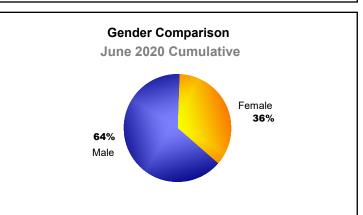
Multiple District 12

Year	New Clubs	Dropped Clubs	Gain/ Loss Clubs	New Members	Charter Members	Reinstate Members	Transfer Members	Total Member Added	Total Members Dropped	Gain/ Loss Members
2015-2016	1	7	-6	577	39	21	34	671	900	-229
2016-2017	4	4	0	647	128	31	27	833	828	5
2017-2018	3	3	0	647	143	51	27	868	958	-90
2018-2019	1	8	-7	504	33	20	27	584	793	-209
2019-2020	1	4	-3	289	37	37	48	411	721	-310
Average	2	5	-3	533	76	32	33	673	840	-167









MBR0065 Page 1 of 1 9/9/2020 2:55:58AM